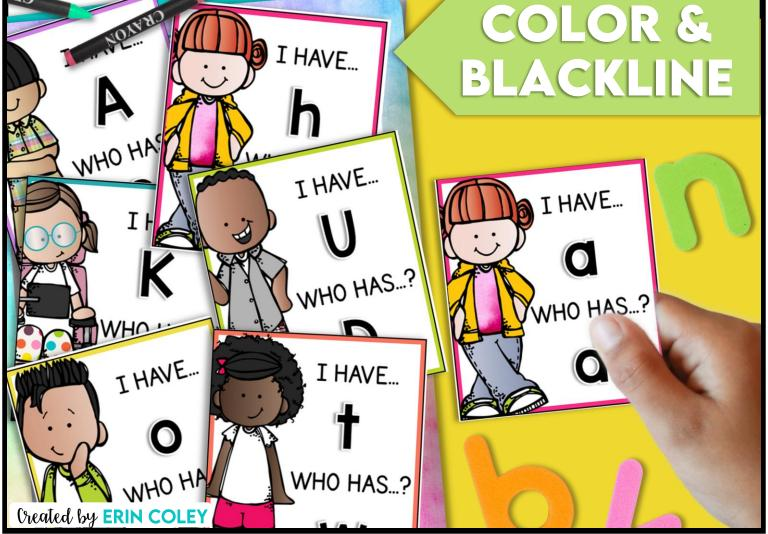
## ALPHABET I HAVE, WHO HAS?





## EARLY ELEMENTARY RESOURCES

Leaving reviews earns you cash credit on TPT. Additionally, reviews give me new ideas and help me make my products better. Click to leave a review!

All new products are 50% off for the first 48 hours. Click HERE to follow me on TPT for the latest updates!

### THANKS SO MUCH FOR YOUR PURCHASE!

YOU MAY NOT

2023 Erin Coley (Early Elementary Resources). All rights reserved by author. This product is to be used by the original purchaser only. Copying for more than one teacher or classroom, or for an entire department, school, or school system is prohibited. This product may not be distributed or displayed digitally for public view, uploaded to school or district websites, distributed via e-mail, or submitted to file sharing sites such as Amazon Inspire. Failure to comply is a copyright infringement and a violation of the Digital Millennium Copyright Act (DCMA). <u>Intended for single use or personal use only.</u> If you would like to obtain a multiple user license, please visit my TPT store. You may feature pictures of this activity on your blog or website, but please link back to my Teachers Pay Teachers store.

#### YOU MAY

EKMS

Use this product for your own personal use and the students Post this resource for sale or for free anywhere on the in your classroom. internet. Share FREE resources with other teachers on your team or Make copies of this item to share with anyone else (including in your building. your teaching team) without proper licensing. This is in Share this product on a SECURED website (meaning a parent violation of copyright law. or a student login) to your students only. Post this item on a public drive (such as your school's public Reference this product at a conference, professional drive). development workshop, or in blog posts if credit is given with Claim this work as your own. You may not remove the copyright either a reference to my store or linking back to the product. or alter this file in any way. You may not sell this product.





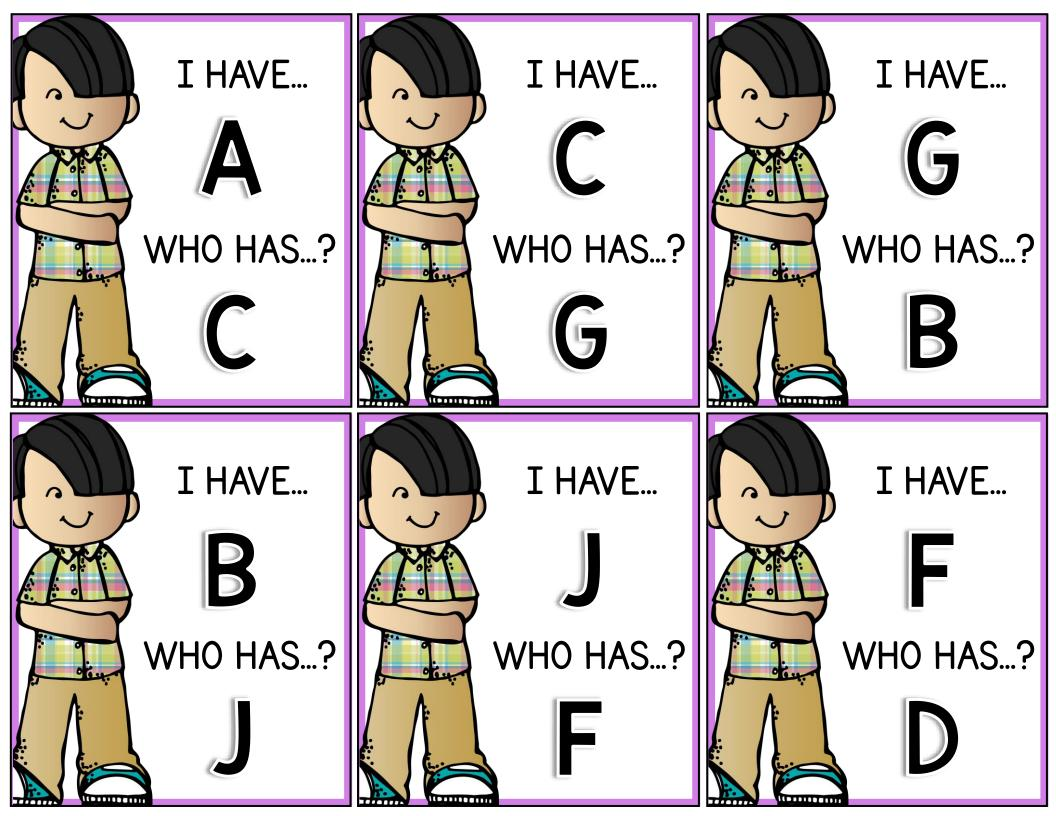
Every child loves games! A great way to practice letter recognition and identification is by playing a fun game of "I Have, Who Has". There are typically enough cards for each student in your <u>small group</u> to get one-two cards. This is a great way to wrap up your instruction and provide some cumulative review.


## HOW TO PLAY I HAVE, WHO HAS?

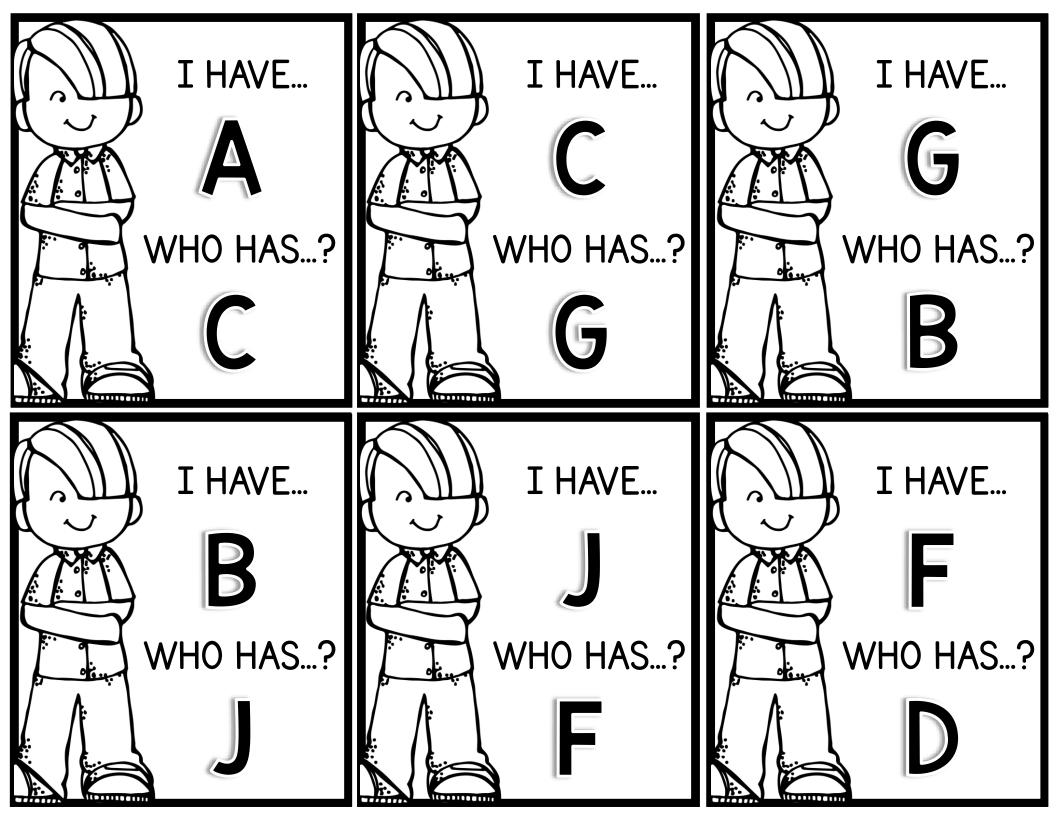
- I. This game is meant for no more than 5–6 players and should be played in small group. Pass out all of the cards to the students in your group.
- 2. One person in the group reads the "Who Has?" portion of their card.


**IRUC** 

- 3. Each player looks at the cards in their hand. The player with the correct answer says "I Have \_\_\_\_\_!" and then asks their own "Who Has \_\_\_\_?" question at the bottom of their card.
- 4. The questions continue until the first player's question is asked again. This is the end of the game.
- 5. Enjoy! 🙂











# CREDITS







mages licensed by

























http://www.teacherspayteachers.com/Store/Zip-a-dee-doo-dah-Designs



www.teachersnotebook.com/shop/LittleRedsClipArt







fonts

leaching in the